<u>Guide to Internet Application for JIE 'E' Full-Time 3-Year Nitec Courses with Enhanced Nitec Foundation</u> Programme

Please follow the instructions given carefully. You may also refer to the screenshots (for Steps 1 to 6) on the next page.

- Microsoft Edge and Google Chrome are recommended. Mobile devices are not recommended.
- Go to https://www.ite.edu.sg and click on the 'Apply for ITE Courses' link to view the list of intake exercises.
- Click on 'For GCE 'N' Applicants (JIE 'E')' under 'Full-Time 3-Year Nitec Courses with Enhanced Nitec Foundation Programme (Jan 2022 Intake)'.
- Click on 'Apply Now' to link you to the application website. You may click the relevant links to other ITE webpages to find out more about ITE courses and Colleges before you make your application.

Step 1

- Enter your NRIC / FIN and Date of Birth.
- Click 'I WANT TO SUBMIT AN APPLICATION'. (or you may also apply using Singpass)

Step 2

- Read instructions on the screen.
- You must pass the colour vision test if you wish to apply for the **Built Environment** (Mechanical & Electrical Services) course. To find out if you are free from colour appreciation deficiency, go to https://colormax.org/color-blind-test/ to do a self-check.
- Otherwise, click 'NEXT' to proceed.

Step 3a

- Check through the particulars displayed on the screen. You may make changes to your NS status (if required).
- Click 'NEXT' to continue.

Step 3b

- Update your address, home & mobile phone numbers and email address. Your email address will be used to provide you with details of your application and your Enrolment Letter (if successful).
- Click 'NEXT' to continue.

Step 3c

• Click 'NEXT' to continue.

Step 4

- Enter your choices in order of preference. You are allowed to select up to 4 choices. Select your preferred courses and Colleges. Check through your choices.
- After that, click 'SUBMIT'.

Step 5

• Click 'YES – SUBMIT' to confirm and submit your application.

Step 6

• You will see on the screen a verification slip with the choices you have made and your web ID and password. Click 'PRINT' at the bottom of the page to <u>print a copy of the verification slip</u> <u>for your reference</u>. You will need your web ID and password to view the result of your application.

Please note the following:

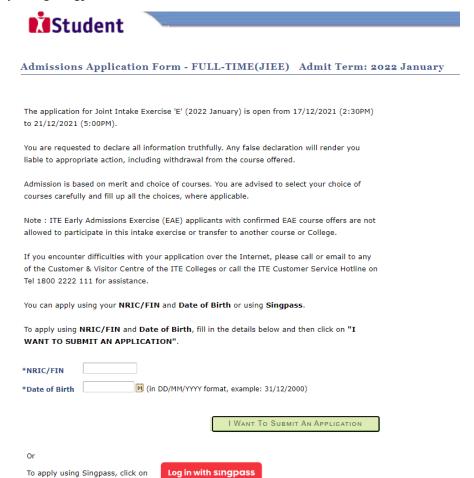
- You are advised to keep your web ID and password confidential.
- You are allowed to make changes to your application only once over the Internet. Please follow the instructions in the verification slip for making changes to your application over the Internet. For subsequent changes to application, you have to call or email to any of the Customer & Visitor Centre of ITE Colleges for assistance within the application period.

Application Results

You must check your final application result at https://istudent.ite.edu.sg using the given web ID and password between Thu 30 Dec 2021 (9am) and Tue 4 Jan 2022 (any change in date will be communicated over the web). You need not call or write to ITE about your application before the results are released.

Screenshots for Steps 1 to 6 of Internet Application (JIE 'E' Intake Exercise)

Step 1: Enter your NRIC/FIN and Date of Birth. Click 'I WANT TO SUBMIT AN APPLICATION'. You may also apply using Singpass.



Step 2: Read instructions on screen. Click 'NEXT' to proceed.



Admissions Application Form - FULL-TIME(JIEE) Admit Term: 2022 January

Important Notes

Applicants for the Built Environment course must ensure that they do not have colour appreciation deficiency.

Test for colour appreciation deficiency is available **HERE**

NEXT

Please do not navigate using the browser's BACK, FORWARD or REFRESH buttons. Doing so will disrupt the operation of the system.

Step 3a: Check through the personal particulars displayed on the screen. You may make changes to your NS status, (if required). Click 'NEXT' to continue.

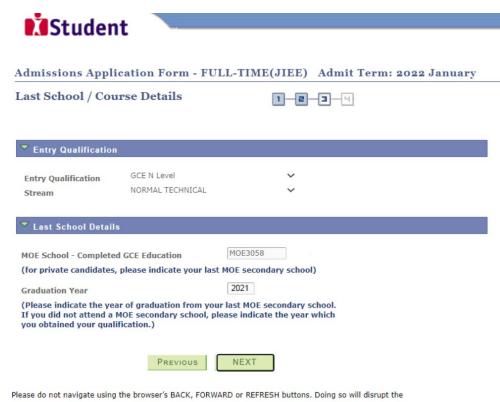
Stude	ant					
Jude	;iit					
Admissions Application Form - FULL-TIME(JIEE) Admit Term: 2022 January						
Personal Detai	ils 1—2—3—4					
Please check and/or fill the following fields. You may make changes to your NS status (if required).						
*Complete Name						
NRIC/FIN	N. (0.10202					
*Date of Birth	21/01/2002 (example: 31/12/2000) Male					
*Gender	Singapore Citizen					
*Citizenship Status						
*Nationality	Singapore					
*Race (as in NRIC/FIN)	V					
*NS Status	Not Called Yet					
you are unable to upo any of the ITE College	t be left blank. Please check through your particulars for accuracy. If date any of the fields and would like to do so, please seek assistance from es. For change in Citizenship / Race, please inform ITE before term or that fees can be adjusted promptly.					
were born in the year students) or born in t Graduates seeking pr Deferment at the Cer	IS) liable males who wish to pursue full-time ITE courses in 2022 and r 2002 or earlier (for Secondary 4 Express and Sec 4 Normal Stream the year 2001 or earlier (for Secondary 5 Normal Stream students and ITE reogression to Higher Nitec courses) will have to check their eligibility for NS normal Manpower Base (CMPB). Students who are not eligible for NS to withdraw from the course that they are enrolled.					
NEXT						
Please do not navigate u	sing the browser's BACK, FORWARD or REFRESH buttons. Doing so will disrupt the					

Step 3b: Update your address, home & mobile phone numbers and email address. Your email address will be used to provide you with details of your application and your Enrolment Letter (if successful). Click 'NEXT' to continue.

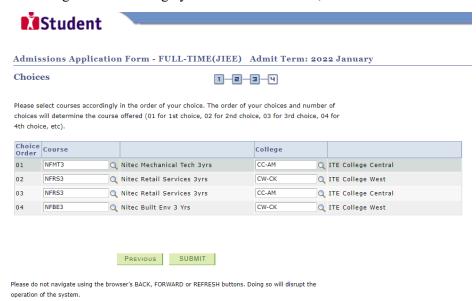
dmissions A	pplication	Form - FULL-T	IME(JIEH	E) Adn	nit Term: 20	022 Januar
ontact Detai	ils		1-	2 —[3]—	ч	
lease check and u	pdate your conta	act details, where app	oropriate.			
Addresses						
Address Type	Address					
Home/Mailing	555 ANG MO KIO AVE 5 05-555 555555				edit	
ADD A NEV	v Address Typ	E				
hones						
Phone Type		<u>Telephone</u>			<u>Delete</u>	
Home		12345678				
Mobile Phone						
ADD A NE	w Phone Type	12345678			delete	1
ADD A NE Email Addresses Email Type		Email Address			delete	
ADD A NE	W PHONE TYPE				delete	
ADD A NE Email Addresses Email Type Personal		Email Address		_	delete	
ADD A NE Email Addresses Email Type Personal ADD A Ne	w EMAIL TYPE	Email Address 55@yahoo.com			berto	
ADD A NE Email Addresses Email Type Personal ADD A Ne Applicants are stacilitate corresp	ew Email Type rongly encoura ondence by ITi	Email Address 55@yahoo.com ged to provide a v.	pplication, in	cluding y	iber to our password,	
ADD A NE Email Type Personal ADD A NE applicants are sta acilitate corresp vill be sent to yo	w EMAIL TYPE rongly encoura ondence by ITi ur email accou	Email Address 55@yahoo.com gged to provide a v. E. Details of your a	pplication, in tlisted for in	cluding yet	iber to our password, / tests will be	
ADD A NE Email Addresses Email Type Personal ADD A Ne	ew Email Type rongly encoura ondence by ITi ur email accou	Email Address 55@yahoo.com ged to provide a v. E. Details of your a Int. Applicants shore. The Enrolmer	pplication, in tlisted for in it Letter for s	cluding y terviews successfu	iber to our password, / tests will be applicants	
ADD A NE Email Addresses Email Type Personal ADD A Ni Applicants are st acilitate corresp vill be sent to you totified via email vill be sent to the	ew EMAIL TYPE rongly encoura ondence by ITi ur email accou and mobile pl eir email accou	Email Address 55@yahoo.com gged to provide a v. E. Details of your a	pplication, in tlisted for in it Letter for s ave a valid e	cluding yeterviews successful mail addr	ober to our password, / tests will be l applicants less, you can	
ADD A NE Email Type Personal ADD A NE applicants are sta acilitate corresp vill be sent to yo ottified via email vill be sent to the	ew EMAIL TYPE rongly encoura ondence by ITi ur email accou leir email accou nail in the Inte	Email Address 55@yahoo.com iged to provide a v. E. Details of your a int. Applicants sho tone. The Enrolmer int. If you do not h	pplication, in tlisted for in it Letter for s ave a valid e Yahoo). You	cluding ye terviews ; successful mail addr may call t	ober to our password, / tests will be l applicants ess, you can he customer	
ADD A NE Email Type Personal ADD A NE applicants are sta acilitate corresp vill be sent to yo ottified via email vill be sent to the	ew EMAIL TYPE rongly encoura ondence by ITi ur email accou leir email accou nail in the Inte	Email Address 55@yahoo.com ged to provide a v. E. Details of your a lint. Applicants shore to note. The Enrolmet mut. If you do not h rnet (e.g. Google,	pplication, in tlisted for in it Letter for s ave a valid e Yahoo). You	cluding ye terviews ; successful mail addr may call t	ober to our password, / tests will be l applicants ess, you can he customer	
ADD A NE Email Type Personal ADD A NE	rongly encoura ondence by ITi ur email accou leir email accou leir email accou nail in the Inte 222 111 for as	Email Address 55@yahoo.com ged to provide a v. E. Details of your a lint. Applicants shore to note. The Enrolmet mut. If you do not h rnet (e.g. Google,	pplication, in rtlisted for in nt Letter for s ave a valid e Yahoo). You ounter diffice	cluding yeterviews successful mail addr may call t ulties in re	ober to our password, / tests will be l applicants ess, you can he customer	
ADD A NE mail Addresses Email Type Personal ADD A Ne ADD A Ne	rongly encoure ondence by ITI ur email accounding the ITI and mobile pleir email accounding the ITI for as the	Email Address 55@yahoo.com ged to provide a v. E. Details of your a int. Applicants shor ione. The Enrolment. If you do not h irnet (e.g. Google, sistance if you enco	pplication, in tlisted for in t Letter for s ave a valid e Yahoo). You ounter diffict ed them as ne tion purposes you. This ma I, SMS/MMS, V	cluding yeterviews yeuccessful addromay call tulties in recessary. with regardy be done	ober to our password, / tests will be applicants ess, you can he customer agistering for d to through the	

Step 3c: Click 'NEXT' to continue.

operation of the system.



Step 4: Enter your choices in order of preference. You are allowed to select up to 4 choices. Select your preferred courses and Colleges. Check through your choices. After that, click 'SUBMIT'.



Step 5: Click 'YES – SUBMIT' to confirm and submit your application.



You will see on the screen a verification slip, showing the choices you have made and your web ID and password. Click 'PRINT' at the bottom of the page to print a copy of the verification slip for your reference. You will need your web ID and password to view the result of your application.



Admissions Application Form - FULL-TIME(JIEE) Admit Term: 2022 January

Verification Slip

submitted on:

PERSONAL DETAILS

Thank you for applying to ITE. Your submission for course(s) under Joint Intake Exercise 'E' (2022 January) has been received. You should print a copy of the verification slip for reference by clicking on Print Button at the bottom of the page. After printing the verification slip, click on Sign Out at the top right corner to end this application.

Complete Name			
NRIC/FIN			
Country	Singapore		
Blk/House No	555	Street Name	ANG MO KIO AVE 5
Unit No #	05-555	Postal	555555
Home Phone	12345678	NS Status	Not Called Yet
Mobile	12345678	Email Address	55@yahoo.com

COURSES APPLIED

Choice Order	Course	College
01	Nitec Mechanical Tech 3yrs	ITE College Central
02	Nitec Retail Services 3yrs	ITE College West
03	Nitec Retail Services 3yrs	ITE College Central
04	Nitec Built Env 3 Yrs	ITE College West

USER ID AND PASSWORD

Please use this User ID and Password to check the outcome of your application.

Password:

ADDITIONAL INFORMATION

Please verify the choice(s) of the courses and ITE Colleges that you have applied. If you wish to amend your application after this, only ONE amendment is allowed and you can do through the Internet between 17/12/2021 (02:30PM) and 21/12/2021 (05:00PM) by following the instructions below:

- 1) Go to the application page for Joint Intake Exercise 'E' (2022 January)
- 2) Enter your NRIC/FIN & Date of Birth
- 3) Click on your verification slip to view it
- 4) Click on 'Amend Application Form' button below the verification slip
- 5) Enter the password issued to you or your existing password to proceed with amendments

Note: You can only make up to one amendment per application through the Internet. Subsequent changes to application must be done at any of the ITE Colleges between 17/12/2021 and 21/12/2021.

You may follow the steps to check your application results at https://istudent.ite.edu.sq on 30/12/2021 from 9:00AM. The matriculation (acceptance) period for successful applicants is from 30/12/2021 to 04/01/2022. The offer of training place to you will be withdrawn if you do not accept the offer by 04/01/2022 or do not make payment for the first term fees by 10/01/2022. Details of the payment procedure will be provided to you together with the release of the application results.

Applicants for the Built Environment course must ensure that they do not have colour appreciation deficiency.

Test for colour appreciation deficiency is available HERE

PRINT

^{*} Your User ID and Password will also be sent to your email address.

^{**}Warning: Do not reveal your password to anybody to prevent unauthorised access and transaction over the web.